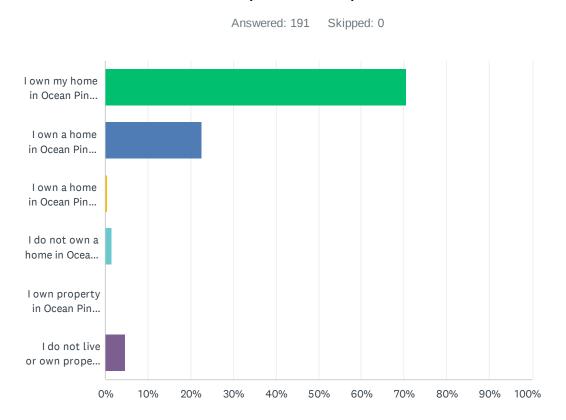
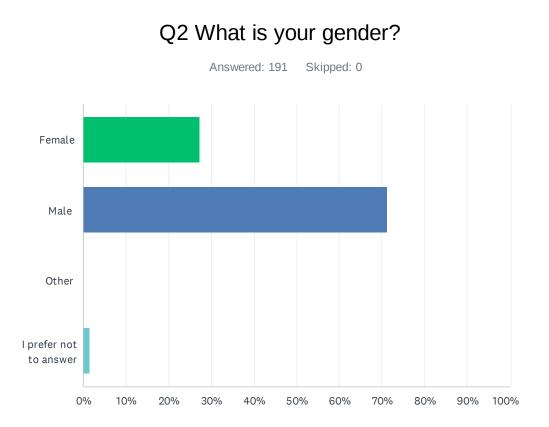
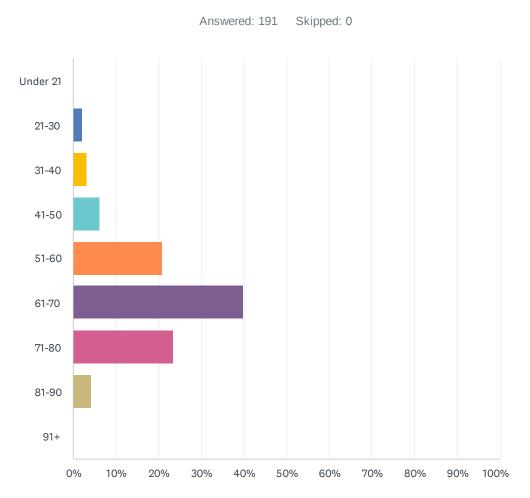
Q1 What is your current property owner/resident status in Ocean Pines? (check one)



ANSWER CHOICES	RESPONSES	
I own my home in Ocean Pines and it is my primary residence	70.68%	135
I own a home in Ocean Pines and I am a part-time resident (weekend or seasonal)	22.51%	43
I own a home in Ocean Pines and currently rent my home full time	0.52%	1
I do not own a home in Ocean Pines, but rent full time	1.57%	3
I own property in Ocean Pines, but currently do not have a home built on the property	0.00%	0
I do not live or own property in Ocean Pines	4.71%	9
TOTAL		191



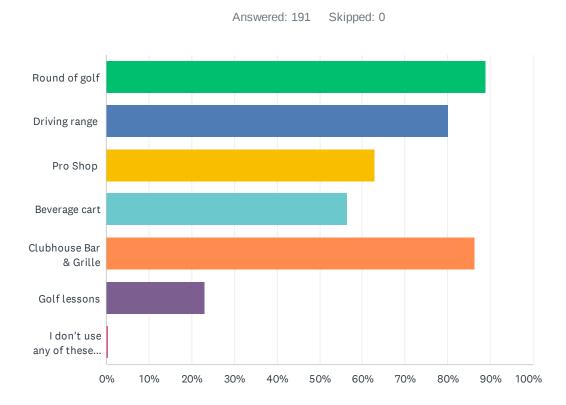
ANSWER CHOICES	RESPONSES	
Female	27.23% 55	2
Male	71.20% 130	6
Other	0.00%	0
I prefer not to answer	1.57%	3
TOTAL	19.	1



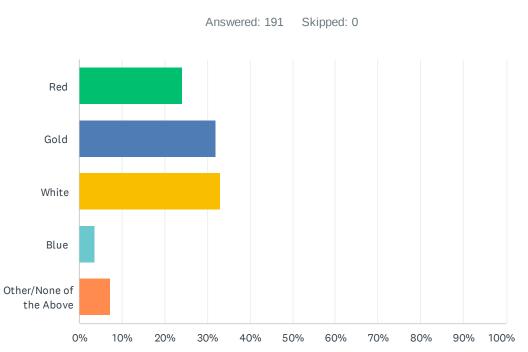
RESPONSES	
0.00%	0
2.09%	4
3.14%	6
6.28%	12
20.94%	40
39.79%	76
23.56%	45
4.19%	8
0.00%	0
1	91
	0.00% 2.09% 3.14% 6.28% 20.94% 39.79% 23.56% 4.19%

Q3 What is your current age?

Q4 What services do you use at the Ocean Pines Golf Club? (Check all that apply)

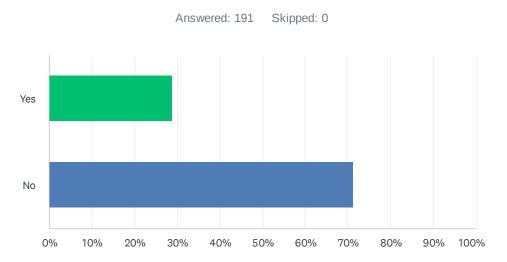


ANSWER CHOICES	RESPONSES	
Round of golf	89.01%	170
Driving range	80.10%	153
Pro Shop	62.83%	120
Beverage cart	56.54%	108
Clubhouse Bar & Grille	86.39%	165
Golf lessons	23.04%	44
I don't use any of these services	0.52%	1
Total Respondents: 191		

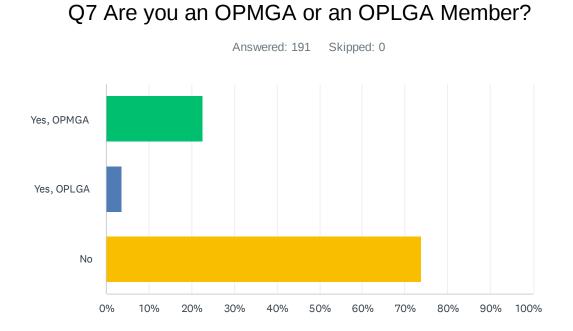


ANSWER CHOICES	RESPONSES	
Red	24.08% 44	6
Gold	31.94% 6.	1
White	32.98% 63	3
Blue	3.66%	7
Other/None of the Above	7.33% 1-	4
TOTAL	19	1

Q6 Are you a member of the Ocean Pines Golf Club?

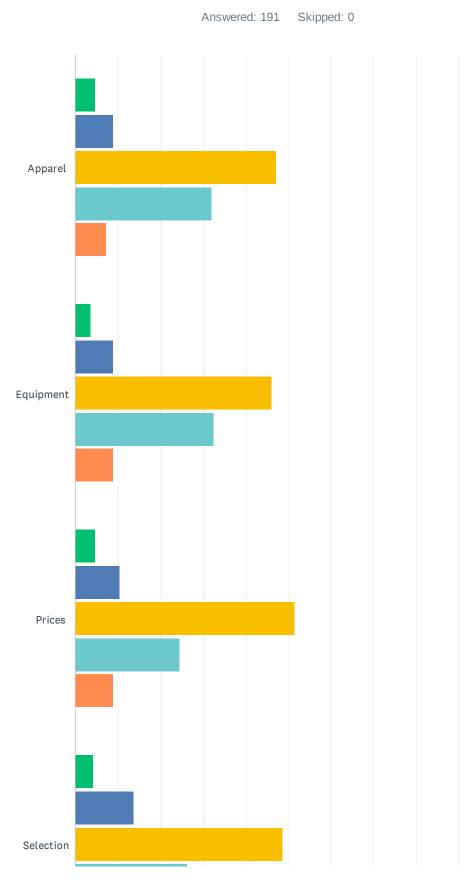


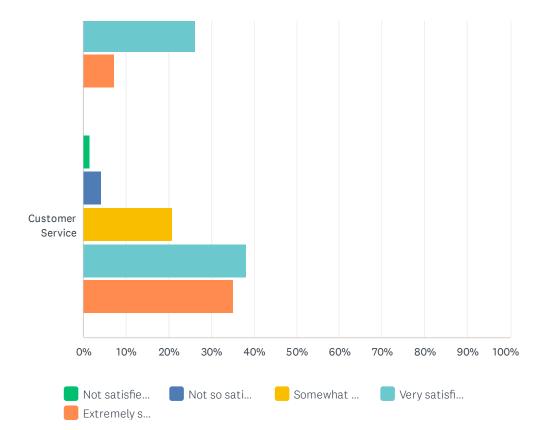
ANSWER CHOICES	RESPONSES	
Yes	28.80%	55
No	71.20%	136
TOTAL		191



ANSWER CHOICES	RESPONSES
Yes, OPMGA	22.51% 43
Yes, OPLGA	3.66% 7
No	73.82% 141
TOTAL	191

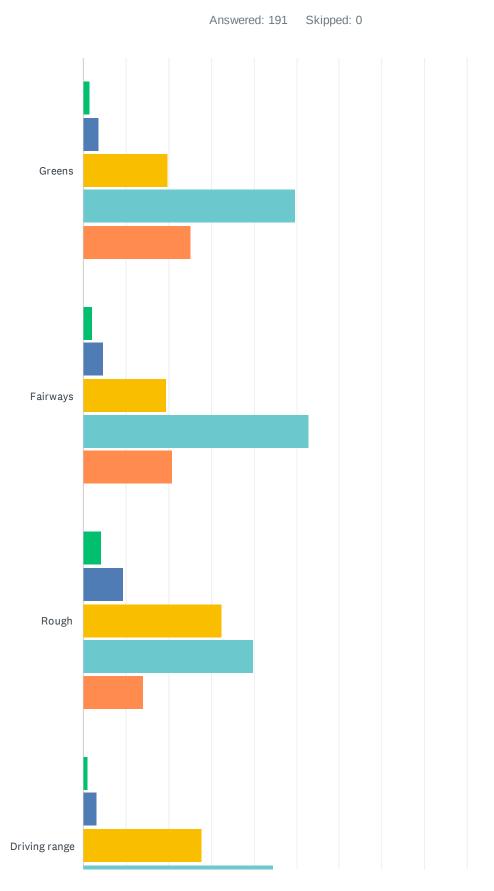
Q8 The Pro Shop – Please rate your satisfaction level with the following items related to the Pro Shop:

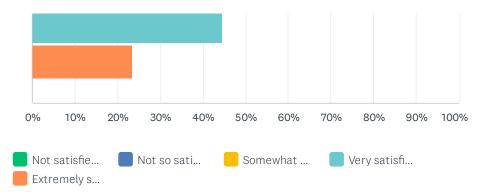




	NOT SATISFIED AT ALL	NOT SO SATISFIED	SOMEWHAT SATISFIED	VERY SATISFIED	EXTREMELY SATISFIED	TOTAL	WEIGHTED AVERAGE
Apparel	4.71%	8.90%	47.12%	31.94%	7.33%		
	9	17	90	61	14	191	3.28
Equipment	3.66%	8.90%	46.07%	32.46%	8.90%		
	7	17	88	62	17	191	3.34
Prices	4.71%	10.47%	51.31%	24.61%	8.90%		
	9	20	98	47	17	191	3.23
Selection	4.19%	13.61%	48.69%	26.18%	7.33%		
	8	26	93	50	14	191	3.19
Customer	1.57%	4.19%	20.94%	38.22%	35.08%		
Service	3	8	40	73	67	191	4.01

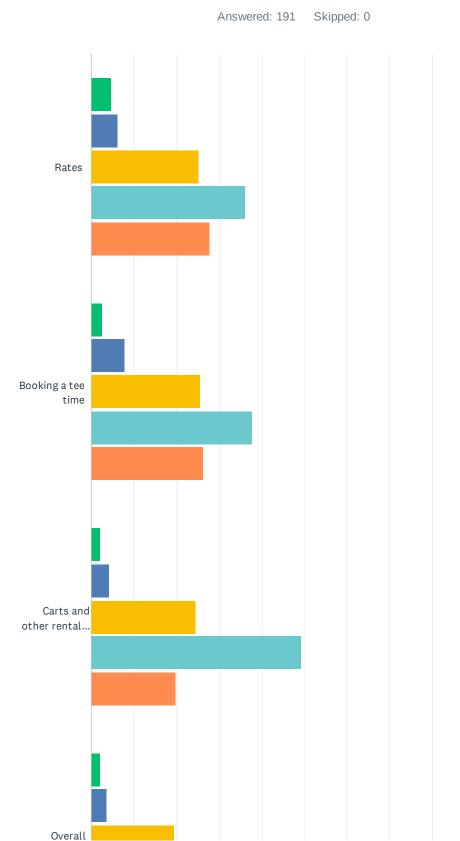
Q9 The Golf Course (course conditions) – Please rate your satisfaction level with the following items related to Golf Course conditions:

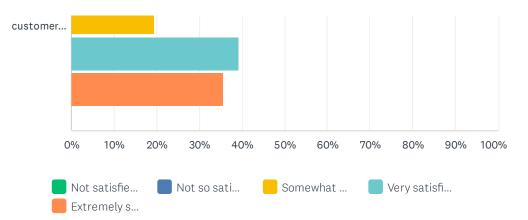




	NOT SATISFIED AT ALL	NOT SO SATISFIED	SOMEWHAT SATISFIED	VERY SATISFIED	EXTREMELY SATISFIED	TOTAL	WEIGHTED AVERAGE
Greens	1.57% 3	3.66% 7	19.90% 38	49.74% 95	25.13% 48	191	3.93
Fairways	2.09% 4	4.71% 9	19.37% 37	52.88% 101	20.94% 40	191	3.86
Rough	4.19% 8	9.42% 18	32.46% 62	39.79% 76	14.14% 27	191	3.50
Driving range	1.05% 2	3.14% 6	27.75% 53	44.50% 85	23.56% 45	191	3.86

Q10 The Golf Course (customer experience) – Please rate your satisfaction level with the following items related to your experience at the Golf Course:





	NOT SATISFIED AT ALL	NOT SO SATISFIED	SOMEWHAT SATISFIED	VERY SATISFIED	EXTREMELY SATISFIED	TOTAL	WEIGHTED AVERAGE
Rates	4.71% 9	6.28% 12	25.13% 48	36.13% 69	27.75% 53	191	3.76
Booking a tee time	2.62% 5	7.85% 15	25.65% 49	37.70% 72	26.18% 50	191	3.77
Carts and other rental equipment	2.09% 4	4.19% 8	24.61% 47	49.21% 94	19.90% 38	191	3.81
Overall customer service	2.09% 4	3.66% 7	19.37% 37	39.27% 75	35.60% 68	191	4.03

Q11 What would be the one recommendation you have for the Golf Club to improve upon in the next 3-5 years?

Answered: 155 Skipped: 36